
Eastern Metal Supply

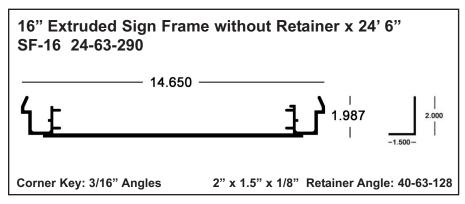



Introducing the Largest Extruded Aluminum Sign Frame Body on the Market today!



Features & Benefits:

- Easily Accommodates Larger Pole Mounts:
 - Round Steel Poles up to 9" Schedule 40 (9.625" OD)
 - Square Steel Poles up to 10"
- Huge Labor Saver vs "Stick Building" Large Signs
 - Eliminates having to "Stub" or Telescope Poles just to Accommodate Smaller Sign Frames
 - Stronger Frame for Larger Signs
 - Advantages of a Larger Frame but still Miterable in Most Sign Factories
 - Retainers also Available from Stock
- Facilitates Easier Code Compliance
- Offers Familiar EMS Frame Design Advantages but Now a Larger Frame







EMS FL 1-800-432-2204

EMS NC 1-800-343-8154 (561) 588-4780 - fax (704) 391-2267 - fax

EMS TX 1-800-996-6061 (281) 656-2297 - fax

EMS MO 1-888-822-6061

Additional Locations: West Palm Beach & Lakeland, FL; Newark, DE; Akron, OH, Van Buren, AR; Atlanta, GA and Dallas, TX

Quality Shapes In Aluminum

website: www.EasternMetal.com e-mail: info@EasternMetal.com Sign Frames 02/18/19

(314) 344-3349 - fax